Environmental Disclosure Information

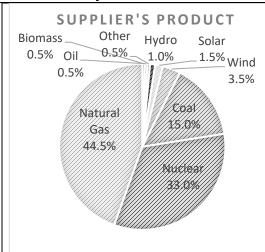
Rushmore Energy, LLC

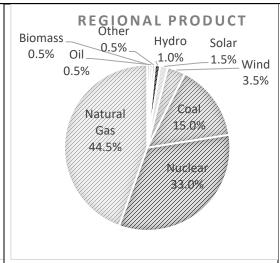
Projected Data for the 2025 Calendar Year

Generation Resource

mix.

Mix -A comparison between the sources of generation used to produce this product and the historic regional average supply






Environmental Characteristics-

A description of the characteristics associated with each possible generation resource.

Biomass Power	Air Emissions and Solid Waste
Coal Power	Air Emissions and Solid Waste
Hydro Power	Wildlife Impacts
Natural Gas Power	Air Emissions and Solid Waste
Nuclear Power	Radioactive Waste
Oil Power	Air Emissions and Solid Waste
Other Sources	Unknown Impacts
Solar Power	No Significant Impacts
Unknown Purchased Resources	Unknown Impacts
Wind Power	Wildlife Impacts

Air Emissions -A comparison between the air emissions related to this

product and the regional average air emissions.



Radioactive		
Waste –		
Radioactive waste		
associated with		
the product.		

Туре:	Quantity:	
High-Level Radioactive Waste	Unknown	Lbs./1,000 kWh
Low-Level Radioactive Waste	Unknown	Ft³/1,000 kWh

With in-depth analysis, the environmental characteristics of any form of electric generation will reveal benefits as well as costs. For further information, contact Rushmore Energy at www.rushmoreenergy.com or (800) 590-7295.